2024-01

GENERAL SPECIFICATIONS

Max. number of I/O modules: 16

(Max. consumption current of I/O modules: 1.6 A) Isolation: Ethernet to internal bus or internal power or power supply (exc. supply) to RUN contact output to FE Calendar clock: Year (4 digits), month, date, day hour, minute, second

Status indicator LED: POWER, LOGGING, SD CARD, SEND, COM, ERROR

RUN contact output*1: Photo MOSFET relay (no polarity); (OFF in error detected)

*1. Run contact output is applicable for Type C with the DL8 firmware version 1.4.x or later.

ETHERNET COMMUNICATION

Communication Standard: IEEE 802.3u Transmission: 10BASE-T, 100BASE-TX Baud rate: 10/100 Mbps (Auto Negotiation function) Protocol: TCP/IP, Modbus/TCP, SLMP, HTTP, HTTPS, FTP, FTPS, SMTP, SNTP

Transmission media: 10BASE-T (STP, Category 5), 100BASE-TX (STP, Category 5e)

Max. length of fieldbus segment: 100 meters Ethernet indicator LED: DPLX, LNK IP address: 192.168.0.1 (factory setting)

INSTALLATION

Power input: 24 V DC

Power consumption: Approx. 12 W 24 V DC @internal power max. current 1.6 A Internal power supply (power supply for I/O

module): 5 V DC, 1.6 A Excitation supply output (excitation for I/O module):

24 V DC ±10 %, operational current 7 A (From power supply (excitation supply) connector, via connector for internal bus, supplied to each I/O module. Power output current consumption must be under operational current.)

Operating temperature: -10 to +55°C (14 to 131°F) Operating humidity: 30 to 90 %RH (non-condensing) Atmosphere: No corrosive gas or heavy dust Mounting: DIN rail Weight: 190 g (0.42 lb)

PERFORMANCE

Battery: Vanadium-lithium secondary battery (undetachable) Calendar clock accuracy:

Monthly deviation 2 minutes at 25°C Battery backup: Approx. 2 months

Insulation resistance: $\geq 100 \text{ M}\Omega$ with 500 V DC Dielectric strenath: 1500 V AC @ 1 minute (Ethernet to internal bus or internal power or power supply (exc. supply) to RUN contact output to FE)

COMPATIBLE BROWSING DEVICE

■Software requirement

Functional checked environment

- OS: Windows 8.1 (32-bit/64-bit),
- Windows 10 (32-bit/64-bit)
- Browser: Internet Explorer 11, Microsoft Edge 96.0. Chrome 97.0. Firefox 95.0

■Tablet

- **OS**: iPad (iPadOS 15.2);
- Android terminal (Android 10.0)
- Browser: iOS: Safari; Android: Chrome

Smart phone

- **OS**: iPhone (iOS 15.2); Android terminal (Android 10.0)
- Browser: (iOS) Safari; (Android) Chrome





Request Info

MG CO., LTD. (formerly M-System Co., Ltd.) www.mgco.jp

COMMUNICATION

IP: DHCP client is supported. Manual setting of IP address, subnet mask, default gateway and DNS server available too.

Modbus/TCP slave:

Remote observation system via SCADA etc. Number of connections 4

Modbus/TCP master: I/O expansion with remote I/O, e.g. R3 or R7 series, is available. Measuring points in multiple locations can be handled collectively.

SLMP Client: DL8 allows I/O expansion by

connecting with the SLMP-compatible CPU unit of Mitsubishi programmable-controller MELSEC; and collectively handles data from measuring points in multiple locations.

Web server function (Direct):

This unit can be a Web server, and 'Data,' 'Trend' and 'Event Log' views are available from remote

Web server function (Cloud): This unit can be an FTP client, and upload the Web files to a cloud server.

Users can browse the cloud server.

Multiple users can access it at once without extra load at the unit. (only browsing, operation not available.)

Analog input: 32 points Discrete input: 64 points Pulse input: 32 points

Discrete output: 64 points Analog output: 32 points

(firmware version of the unit: 1.4.x or later) (For pulse input, only 32 bit data is available. It is not available for the products using 16 bit data (model: R3-PA16 etc.).

ALARM OUTPUT

Event can trigger an alarm contact at a discrete output module

- Transition of analog input zone · Transition of pulse input zone
- Status change of discrete input
- Count up of discrete input

EVENT REPORTING

Type B, C, D, E

Reporting email function available at event or designated time.

Encrypted communication is supported. (SMTP over

The DL8 turns a designated Do ON after transmitting the report.

- Number of email attention: 32
- Number of event report text: 32 • Number of regular report text: 1
- Channel status: Al, Dl, Pl, DO, AO status attachable to email (DO and AO are available with firmware version of the unit 1.4.x or later)
- · Output at transmitting failure: 1 point

LOGGING

Type C, D, E

Log files in text format are stored into an SD card. The number of logs depends on the free space of the SD card.

· Log file: System log, event log, email report log, channel log

Your local representative:

FTP CLIENT

The recorded data is uploaded to an FTP server and FTPS server (Type E) in CSV format in specified interval time

Type B, C, D, E

User can define the CSV file

• Number of channel: Max. 32 (Selectable within Al, Dl, Dl (counter), Pl, DO, AO) (AO is selectable with firmware version of the unit WEB DATA LOGGER DL8 SERIES

- 1.4.x or later) Sampling rate (Firmware version 1.6.x or later) 1 or 2 sec (Interval time: 1 or 10 min. or 1 hr.)
- 5. 10 or 30 sec. (Interval time: 10 min. or 1 hr.) 1, 2, 5, 10, 15, 20 or 30 min. (Interval time: 1 day) Sampling rate (Firmware version 1.2.x or later)

Sampling rate (Firmware version 1.1.x or earlier)

- 1 or 2 sec (Interval time: 1 or 10 min. or 1 hr.) 5, 10 or 30 sec. (Interval time: 10 min. or 1 hr.) 1, 2, 5, 10 or 30 min. (Interval time: 1 day)
- 1, 2, 5, 10 or 30 sec. (Interval time: 1 hr.) 1, 2, 5, 10 or 30 min. (Interval time: 1 day) To confirm the firmware version, use the configurator software, model: DLCFG. Event can trigger an alarm

TREND DATA STORING Type C, D, E

The logged data is written into the SD card in CSV format.

User can define the CSV file.

contact at a discrete output module.

- Number of channels: Max. 32 (Selectable within AI, DI, DI (counter), PI, DO, AO) (DO and AO are selectable with firmware version of the unit 1.4.x or later)
- · Al sampling:
- Momentary, average, peak (max.), peak (min.)
- · Logging rate: Second: 1, 2, 5, 10, 20, 30 sec. Minute: 1, 2, 5, 10, 15, 20, 30 min. (15 min. is selectable with firmware version 1.5.x or later) On the hour: 0 to 23 o'clock (1 or more times available; specify time delay for each set time) Day start time and days to log are available.
- . Recordable up to the SD card size. Automatically deleted. (Auto delete is available with firmware version of the unit 1.4.x or later)
- Recording period (as a guide): Approx. 180 days (logging rate: 1 sec, 32 channels, only trend storing)

FTP SERVER

Type C, D, E

Reading and deleting files in the SD card by an FTP client and an FTPS client (Type E) are available

- Compatible FTP client
- FFFTP 4 4
- Compatible FTPS client
- FFFTP 5.6

I/O MAPPING

Type D, E

Multiplex Data Transmission for remote I/O and IP telemeter is available by registering DI-to-DO or AI-to-AO mapping information

USER DEFINED BROWSER VIEW

Type D, E

The browser view is user-definable Development tools for HTML file are not available by us. Provide by customer

WEB DATA LOGGER DL8 SERIES WEB DATA LOGGER DL8 Series Web-Enabled Remote Terminal Unit for Monitoring, Event Reporting and Data Logging LOGGI **Browse** SD CARE SEND Report **LO**0 CFG MSYSTEM P Update Trend 10:09:03 PILOT PLANT No.1 2023/08/22 AL/DI/PI Web-Enabled Remote Terminal Unit for Monitoring, Event Reporting and Data Logging 47.20 [m3/H] **DL8 Series** 0.146 [MPa] **Web Data Logger** Feed pump statu Stop Feed pump rur

Specifications are subject to change without notice. When ordering, use the latest data sheets available at our web site: www.mgco.jp

Make Greener automation

(formerly M-System Co., Ltd.)

MG CO., LTD.

www.mgco.jp







DATA









Pre-installed user-friendly browser views for smartphones

DL8 DEMO SITE

of the DL8 on our web site.

Browse trend and data monitor windows

'Data,' 'Trend' and 'Event Log' views are ready for monitoring purpose. Each one is basic but useful, designed for ease of browsing on smartphones and tablets. No additional application program is needed, just have your mobile terminal with internet browser.

Browse, Report and Log

Five types of DL8 are available: Type A for 'Browsing' function with an internet browser; Type B added with 'Reporting' function by emails; Type C added with 'Logging' function with an SD card memory, Type D added with 'Logging' over Modbus/TCP network, and Type E added with 'Advanced Communication' function supporting SLMP client and secure communications.

Flexible I/O signal types and scalable points

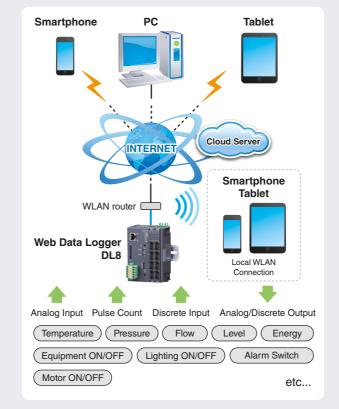
The DL8 is composed of an RTU module plus dedicated I/O modules for analog I/O, status (discrete) I/O and pulse I/O which can be used in free combinations to meet exact users' needs of I/O types and number of points.

The minimum configuration consists of two analog inputs or four discrete inputs, while the maximum consists of 32 analog inputs 32 analog outputs, plus 64 discrete inputs, 64 discrete outputs and 32 pulse count inputs.

Enjoy modern communication infrastructure

Various network protocols are usable: TCP/IP, SLMP client, SMTP client, SNTP client, HTTP/HTTPS server, FTP/FTPS client and server, Modbus/TCP master and slave. The latest communication infrastructure such as optical, ADSL, CATV broadbands, high-speed mobile communications and WLAN networks.

- Screen images for illustration purposes only. The actual web browser views are subject to change without notice
- Smartphones and/or telecommunication services are not our products.
- "Cloud server" mentioned in this document includes both paid and free services



P1

♦ Update

0.146 MPs

2023/08/2





Selectable Features at Minimum Cost



RTU MODULE

'Browsing,' 'Reporting,' 'Logging,' 'I/O Marshalling and Advanced View' and 'Advanced Communication' functions can be combined to suit your applications at the minimum cost.



I/O MODULE (12-/24-mm wide)

Economical slim I/O modules are selectable by signal types and number of points up to 16 modules. External Modbus/TCP slave modules can be also added.



RTU MODULE

Туре	Featured Functions (See P.6)						
Α	Browse					DL8-A	
В	Browse	Report				DL8-B	
С	Browse	Report	Log			DL8-C	
D	Browse	Report	Log	I/O Marshalling Advanced View		DL8-D	
E	Browse	Report	Log	I/O Marshalling Advanced View	Advanced Communication	DL8-E	

■ I/O MODULE

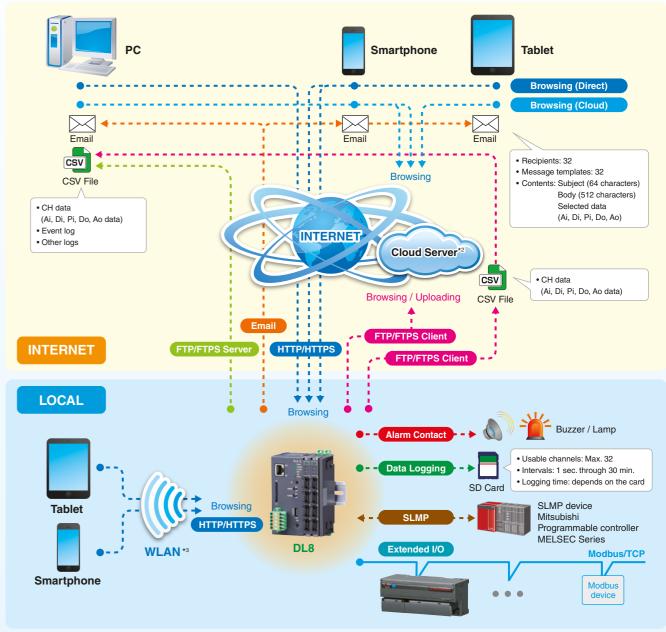
Signal Type Max. Capacity*1		Function	Model
		DC current input (2 points, isolated)	R8-SS2
		DC current input (4 points, non-isolated)	R8-SS4N
		DC current input (4 points, non-isolated, sensor exc.)	R8-SS4NJ
		DC current input (8 points, isolated, tension-clamp terminal block)	R8-SST8
Analog input	32 points	DC voltage input (2 points, isolated)	R8-SV2
Analog Input		DC voltage input (4 points, non-isolated)	R8-SV4N
		Thermocouple input (2 points, isolated)	R8-TS2
		RTD input (4 points, non-isolated)	R8-RS4N
		DC voltage/current input (4 points, non-isolated, sensor exc., tension-clamp terminal block)	R8-FST4N
		DC voltage/current input (16 points, non-isolated, sensor exc.)	R8-FS16N
		Contact input (4 points, NPN)	R8-DA4A
		Contact input (16 points, NPN)	R8-DAM16A
Discrete input	64 points	Contact input (8 points, NPN, tension-clamp terminal block)	R8-DAT8A2
· ·		Contact input (16 points, NPN, tension-clamp terminal block)	R8-DAT16A2
		Contact input (8 points, PNP, tension-clamp terminal block)	R8-DAT8B2
		Totalized pulse input (4 points, NPN/PNP/voltage pulse)	R8-PA4
Pulse input	32 points	High-speed totalized pulse input (4 points, NPN)	R8-PA4F
AC power input	32 points	AC current input (4 points, non-isolated, clamp-on current sensor)	R8-CT4E
		DC voltage output (4 points, non-isolated)	R8-YV4N
A a	00	DC current output (4 points, non-isolated, tension-clamp terminal block)	R8-YST4N
Analog output	32 points	DC current output (2 points, non-isolated, sensor exc.)	R8-YS2NJ
		DC current output (2 points, isolated)	R8-YS2
		Transistor output (4 points, NPN, shortcircuit protection)	R8-DC4A
		Transistor output (4 points, NPN, voltage contact, shortcircuit protection)	R8-DC4A2
		Photo MOSFET relay output (4 points)	R8-DC4C
		Relay output (4 points, tension-clamp terminal block)	R8-DCT4D
		Transistor output (16 points, NPN, shortcircuit protection)	R8-DCM16A
Discrete cutout	64 points	Transistor output (16 points, NPN, shortcircuit protection, full interlock)	R8-DCM16ALZ
Discrete output	64 points	Transistor output (16 points, NPN, shortcircuit protection, full and individual interlock)	R8-DCM16ALK
		Transistor output (16 points, NPN, shortcircuit protection, full and partial interlock)	R8-DCM16ALH
		Transistor output (32 points, PNP, shortcircuit protection)	R8-DCM32B2
		Transistor output (8 points, NPN, shortcircuit protection, tension-clamp terminal block)	R8-DCT8A2
		Transistor output (16 points, NPN, shortcircuit protection, tension-clamp terminal block)	R8-DCT16A2
		Transistor output (8 points, PNP shortcircuit protection, tension-clamp terminal block)	R8-DCT8B2
Pulse output	32 points	Pulse output (4 points, open collector)	R8-PC4A

■ POWER SUPPLY

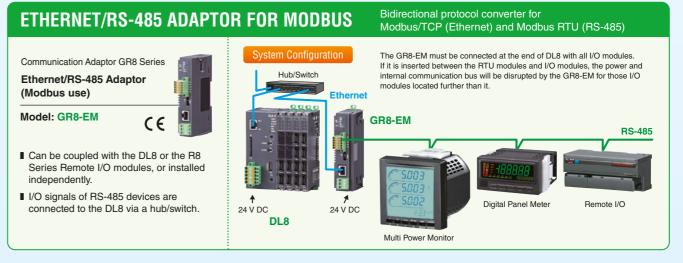
LY	Function	Model	
	Power supply module for extension	R8-PS1	

*1. Including extended remote I/Os

FUNCTIONS



^{*2.} Cloud server services are not our products. *3. A WLAN access point is required to use wireless LAN network.



DL8 FUNCTIONS

FUNCTIONS

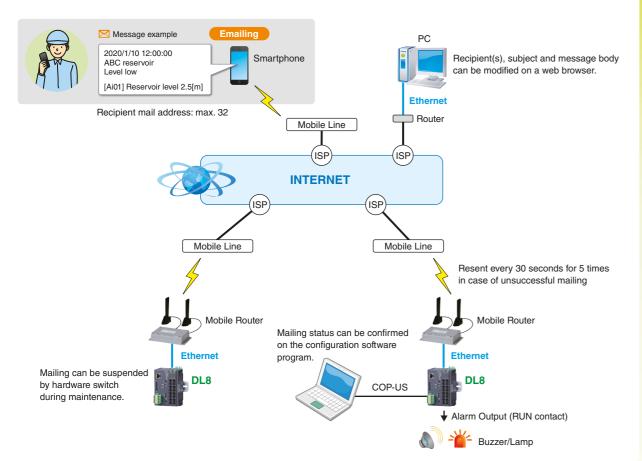
	Туре		Function		Deceriptions				
A	\ E	В	С	D		Function		Descriptions Descriptions	
							Browsing (Direct)	I/O signal status in the DL8 web server can be directly monitored with an internet browser.	
١	/ \	Y	Υ	Υ	Υ	Browse	Browsing (Cloud)	The DL8, operating as FTP client, uploads web use files to a cloud server. Multiple users can access it at once without extra load at the DL8.	
							Extended I/O	I/Os located within 500-meter distance can be collected and accessed via single DL8 module.	
						Report	Email	Events can be reported by emails. Regular reporting and test mailing are also possible.	
١	1)	Y	Υ	Υ	Υ		Alarm Contact	Event can trigger an alarm contact at a discrete output module.	
							FTP Client	Specific data can be converted into user defined CSV files and uploaded to an FTP server.	
							Data Logging	Data is sampled and stored in CSV format in an SD card.	
N	1 1	N	Υ	Υ	Υ	Log	FTP Server	The host supervising system (client PC) can upload CSV data files from the DL8 operating as FTP server.	
N	1 1	N	N	Υ	Υ	I/O Marshalling Advanced View	I/O Mapping	Input at one I/O module can be output at another connected over Modbus/TCP network, by simply specifying combination of Di/Do and Ai/Ao.	
							User Defined View	User's own browser views can be added using JavaScript and the DL8 original HTML tags.	
N	1 1	N	N	N	Υ	Advanced Communication	Encrypted Communication	Communications are encrypted by using HTTPS and FTPS protocols. Data can be handled securely.	
							SLMP Communication	The DL8 collects data from a PLC using SLMP client function.	

Y = Function available. N = Not available.

Email

Type B, C, D, E

Up to 32 mail recipients can be registered in the address list. Each of the regular and event reports can be sent to different recipients. The DL8 retries every 30 seconds up to 5 times if a mail is undelivered. It outputs an error contact to notify the failure if it is still undelivered after 5 retries.

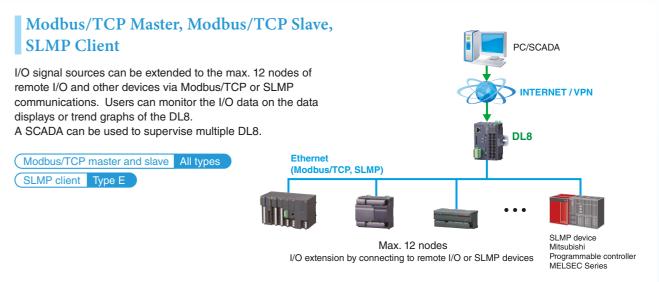


Web-Enabled Remote Terminal Unit for Monitoring, Event Reporting and Data Logging Weh Data Logger









HTTPS Communication



The DL8, type E, supports HTTPS protocol, encrypted version of HTTP. Encrypted data are securely exchanged via the internet, reducing risks of eavesdropping or falsification by cyber attacks.

For HTTPS communication, a browser imports a server certificate generated by the software tool Local Certification Authority Creater (Model: LCA-DL8) and downloaded both to the DL8 and to the PC. The LCA-DL8 is downloadable for free at our web site.

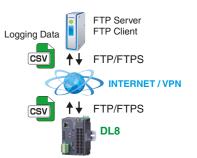


FTP Client and Server, **FTPS Client and Server**

CSV files recorded and stored in the DL8 can be transferred to a FTP server, while a FTP client can also upload the files stored in an SD card.

To use the FTPS server function, the DL8 installs a server certificate generated by the software tool Local Certification Authority Creater (Model: LCA-DL8).

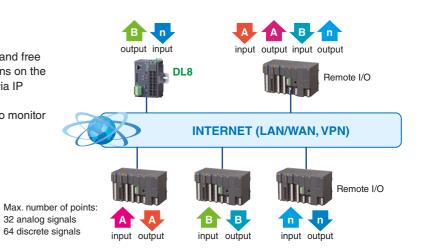




I/O Mapping Type D, E

The I/O mapping function realizes a simple and free marshalling of I/O signals at multiple locations on the LAN/WAN or VPN (Virtual Privte Network) via IP (Internet Protocol) networks.

Users can build an IP telemetering system to monitor remote field signals via the DL8.







Smartphone / Tablet / Laptop PC

Web Browsed Views Designed for Mobiles



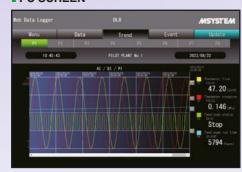
Display Examples with iPhone or Android™

Trend view optimized for the aspect ratio of a smartphone screen

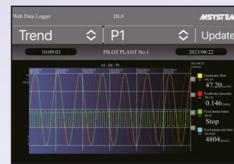
Display Examples with iPad

Event log view designed for ease of reading on the vertical screen of a tablet

I PC SCREEN



I SMARTPHONE SCREEN



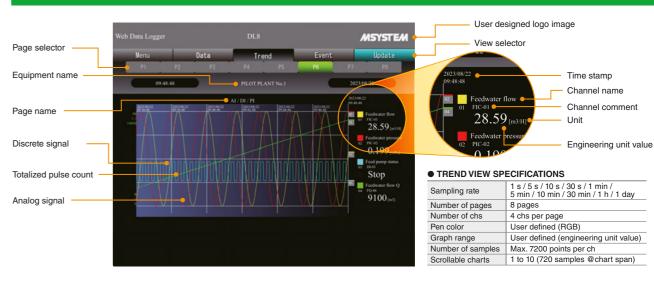
Large sized buttons are placed for ease of operating on the small sized screen of a smartphone.

- iPhone and iPad are registered trademarks of Apple Inc.
 Android and Android logo are (registered) trademarks of Google LLC.
- Screen images for illustration purposes only. The actual web browser views are subject to change without notice.

 Smartphones and/or telecommunication services are not our products.

Short trend and digital data displays are available to monitor analog, discrete and totalized pulse signals. Event log is also available to review alarm events. All the views can be quickly ready for use by simple setting.

TREND



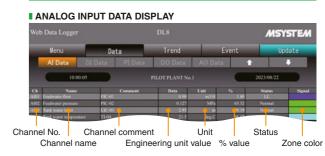
EVENT LOG



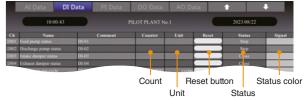
Analog signal	Alarm triggered when measured value passes across the setpoint.
Discrete signal	Alarm triggered when status changes.
Totalized count	Alarm triggered when pulse count exceeds the setpoint. (Counter can be reset.)
Pulse signal	Alarm triggered when measured value passes across the setpoint.

Emails can be sent when an event occurs. Specific recipients and texts can be defined for each event condition.

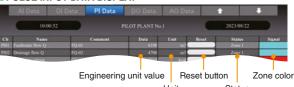
DATA



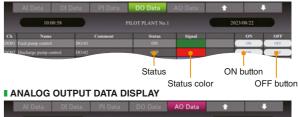
I DISCRETE INPUT DATA DISPLAY



■ PULSE INPUT DATA DISPLAY



I DISCRETE OUTPUT DATA DISPLAY







Customized Web Browser Views DL8-D, -E OPTION

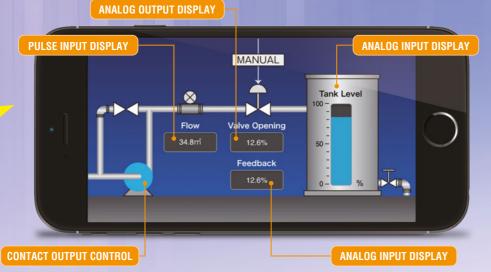




Composite Picture



JavaScript



Composite Picture

USING THE DL8 ORIGINAL TAGS

The DL8 original tags in an HTML file are automatically converted into corresponding text/data string by the DL8. Users who do not have technical knowledge of programming scripts can easily create an original data view.



The DL8 User Defined View must be created and used under the user's sole responsibility, including its display components and functions

[NAME1]	Name 1	Web Data Logger
[NAME2]	Name 2	Web Data Logger
[NAME3]	Name 3	Web Data Logger
[TIME1]	Present Time	2015/07/11 11:00:00
[TIME2]	Not Used	
[AI1_NAME]	Ai 1	CH name
[AI1_COMM]	Ai 1	CH comment
[AI1_DATA]	Ai 1	Engineering unit data
[AI1_DATA_P]	Ai 1	% data
[AI1_UNIT]	Ai 1	Engineering unit
[AI1_AREA]	Ai 1	Zone name
[DI1_NAME]	Di 1	CH name
[DO1_DATA]	Do 1	Status (display comment)
[AO1_NAME]	Ao 1	CH name
[AO1_COMM]	Ao 1	CH comment
[AO1_DATA]	Ao 1	Engineering unit data

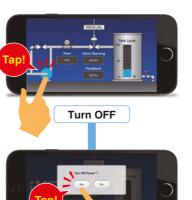
ORIGINAL TAG CONTENTS CONVERTED TEXT/DATA STRING (example

Creating User's Original Views by JavaScript or HTML

Measured data strings can be output as JavaScript arrays. Users who have knowledge and skills of JavaScript language, HTML and CSS used to build a web site can freely create original trend graphs, bargraphs and graphic views.

Analog input, analog output, discrete input, discrete output, trend data, event data and other variety of array files are available.

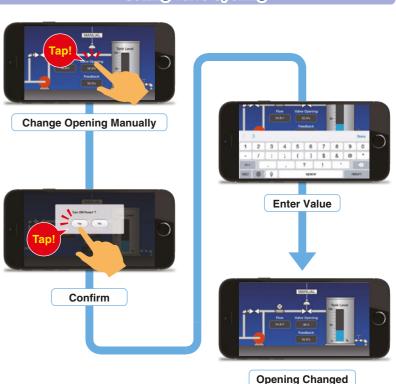
Turning Pump ON/OFF







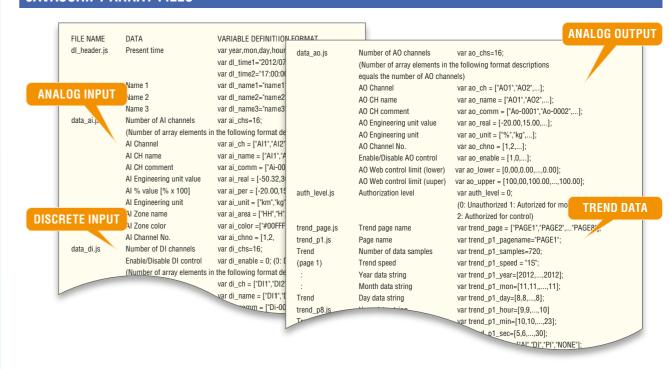
Setting Valve Opening



• Simulated Imagery. View samples are not provided.

JAVASCRIPT ARRAY FILES

Turn ON



10



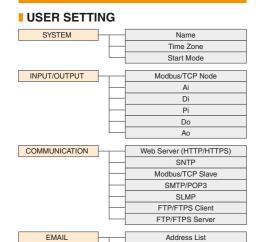


S E T U P

The DLCFG PC Configurator software is available to customize the views with the user specific information and various parameters. The user-friendly program is easy to use for anyone without special knowledge about network and software. The DLCFG can be downloaded for free of charge at our web site.







Event Report

Regular Report

Delivery Failure Output

Data Logging Channel Event Log

MAINTENANCE SETTING

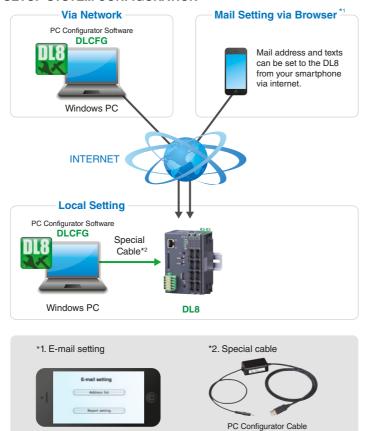
LOGGING

I/O MAPPING

Date / Time
User Defined Imagery
MAC Address
DL8 Version
System Log
Preset Count
FTP Client Test
Test Mail
Start/Stop Logging
Disk Usage
User Defined Browser View
BIOS Update

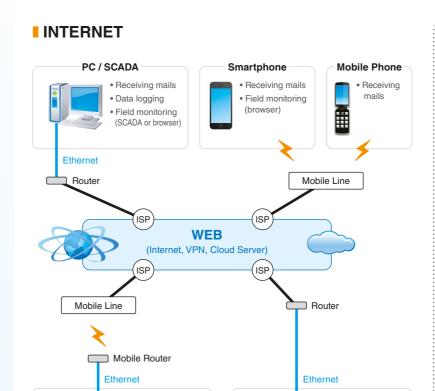
HOW TO SET UP

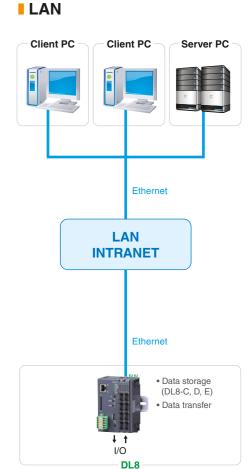
SETUP SYSTEM CONFIGURATION



Model: COP-US

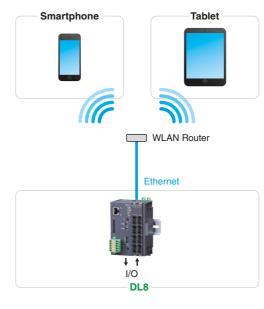
CONFIGURATIONS





LOCAL WLAN

I/O



Web server

Sending mails

• Data storage

• Data transfer

DL8

(DL8-C, D, E)

(DL8-B, C, D, E)

ISP : Internet Service Provider

STAND-ALONE

Web server

Sending mails

Data storage

(DL8-C, D, E)

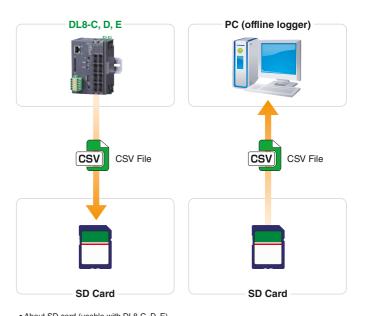
• Data transfer

DL8

↓ ↑

I/O

(DL8-B, C, D, E)



An SD card is required to save data. Use one of the types specified in the data sheet. SD cards can be purchased from us. Contact us for more information.

12

Tank Farm

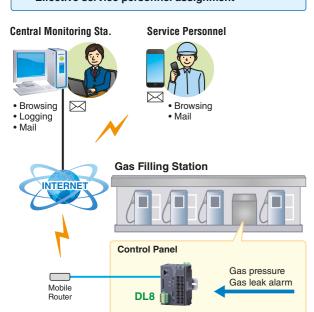
Web-Enabled Remote Terminal Unit for Monitoring, Event Reporting and Data Logging Web Data Loggier Series

The DL8 web data logger is suitable for a wide variety of monitoring applications such as: construction machines, convenience stores, large equipment, elevated water tanks, wineries, breweries, electric furnaces, reservoir ponds, building, etc.

CNG Gas Filling Stations

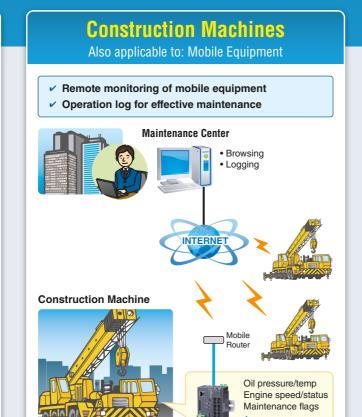
Also applicable to: Utility / Infrastructure Monitoring

- Material level monitoring
- Optimization of refilling schedule
- ✓ Effective service personnel assignment



Irrigation Canal Gate

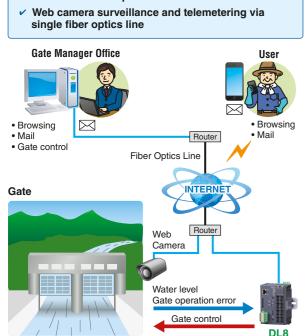
Also applicable to: Utility / Infrastructure Monitoring



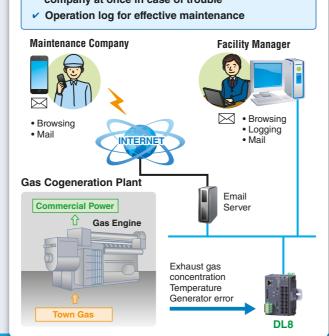


Also applicable to: Green Energy Plants

- ✓ Remote monitoring & control
- ✓ Alert mail to multiple users



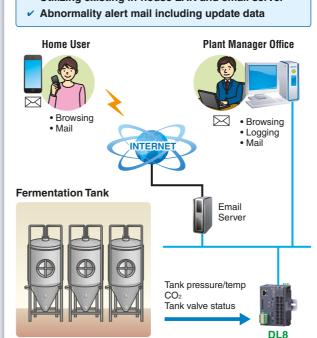
 Utilizing existing in-house LAN Alerting facility manager and maintenance company at once in case of trouble



Microbrewery

Also applicable to: Small Scale Fermentation Plants

- Remote monitoring
- Utilizing existing in-house LAN and email server

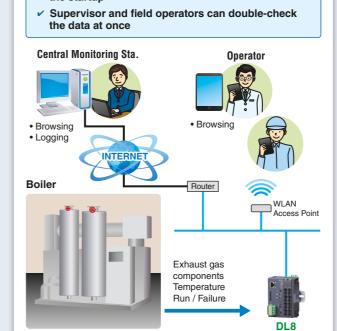


Also applicable to: Utility / Infrastructure Monitoring ✓ Wireless data monitoring for HART wireless Monitoring of material level and temperature **Facility Manager** Logging Tank Farm

Boiler Test Run Monitoring

Also applicable to: Machinery & Equipment Monitoring

✓ Combination of the DL8/mobile router needs only a minimum space, ideal for temporary installation for the startup



Water Quality Analyzer

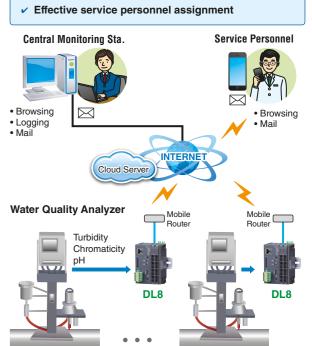
Also applicable to: Utility / Infrastructure Monitoring

Wireless

Gateway

DL8

Water quality monitoring



14 • Static IP or dynamic DNS is required.